
A Comprehensive Guide to Foundation Training for the Companion Dog: Building a Strong Bond and Enhancing Daily Life

Foundation training is the cornerstone of a well-behaved, happy companion dog. It provides the basic obedience skills, socialization skills, and impulse control that every dog needs to thrive in the human world.



Puppy Start Right: Foundation Training for the Companion Dog

****	4.6 out of 5
Language	: English
File size	: 9661 KB
Text-to-Speech	: Enabled
Screen Reader	: Supported
Enhanced typesetting : Enabled	
Print length	: 379 pages
Lending	: Enabled



Whether you have a new puppy or an adult dog, foundation training is essential for building a strong bond and making life together more enjoyable. This guide will teach you everything you need to know about the basics of foundation training, including:

- Basic obedience commands
- Socialization
- Impulse control

Troubleshooting tips

Basic Obedience Commands

The first step in foundation training is to teach your dog basic obedience commands. These commands will help you control your dog's behavior in a variety of situations, from walking on a leash to coming when called.

The most common basic obedience commands are:

- Sit: This command teaches your dog to sit on its haunches.
- Stay: This command teaches your dog to stay in one place until you release it.
- Come: This command teaches your dog to come to you when you call its name.
- **Heel**: This command teaches your dog to walk beside you on a leash.
- **Down**: This command teaches your dog to lie down on the ground.

To teach your dog a basic obedience command, follow these steps:

- 1. Choose a command word and hand signal.
- 2. Lure your dog into the desired position with a treat.
- 3. As your dog moves into the position, say the command word and give the hand signal.
- 4. Once your dog is in the correct position, give it the treat.
- 5. Repeat the process until your dog associates the command word and hand signal with the desired behavior.

Socialization

Socialization is an essential part of foundation training. It helps your dog learn how to behave appropriately around other people, animals, and objects.

Start socializing your dog as early as possible, ideally before it is 12 weeks old. Expose your dog to a variety of people, animals, and situations in a positive and controlled way.

Here are some tips for socializing your dog:

- Take your dog to puppy classes.
- Walk your dog in different neighborhoods and parks.
- Let your dog play with other dogs (under supervision).
- Invite friends and family to visit your home with their pets.
- Take your dog to pet-friendly stores and restaurants.

Impulse Control

Impulse control is the ability to resist temptation and make good decisions. It is an important part of foundation training because it helps your dog to stay calm and focused in a variety of situations.

There are a number of ways to teach your dog impulse control. One common method is to use a "leave it" command.

To teach your dog the "leave it" command, follow these steps:

1. Hold a treat in front of your dog's nose.

- 2. As your dog starts to reach for the treat, say "leave it" and close your hand.
- 3. If your dog stops reaching for the treat, give it the treat and praise it.
- 4. Repeat the process until your dog consistently leaves the treat when you say "leave it."

Once your dog has mastered the "leave it" command, you can start practicing it in more challenging situations, such as when there are other people or animals present.


Troubleshooting Tips

If you are having trouble training your dog, there are a few things you can do:

- Be patient: Training takes time and consistency. Don't get discouraged if your dog doesn't learn a new command right away.
- Keep your training sessions short and positive: Dogs have short attention spans, so it's best to keep training sessions to around 5-10 minutes. Always end your training sessions on a positive note, even if your dog didn't do everything perfectly.
- Use high-value treats: Dogs are more likely to listen to you if you are offering them something they really want. Use high-value treats, such as small pieces of chicken or cheese, to reward your dog for good behavior.
- Get help from a professional: If you are struggling to train your dog on your own, consider getting help from a professional dog trainer. A trainer can help you identify the root of your dog's behavior problems and develop a training plan to address them.

Foundation training is an essential part of every companion dog's life. By teaching your dog basic obedience commands, socialization skills, and impulse control, you can help it to become a well-behaved, happy member of your family.

Remember to be patient, consistent, and positive in your training. With time and effort, you will be able to build a strong bond with your dog and enjoy a lifetime of companionship.



Puppy Start Right: Foundation Training for the Companion Dog

****	4.6 out of 5
Language	: English
File size	: 9661 KB
Text-to-Speech	: Enabled
Screen Reader	: Supported
Enhanced typesetting : Enabled	
Print length	: 379 pages
Lending	: Enabled






The Complete Beagle Dog Beginners Guide: Beagle Facts, Caring, Health, and Exercises



Beagles are a popular breed of dog known for their friendly and affectionate personalities. They are also known for their distinctive baying...



The Origins and Evolution of No Child Left Behind: American Institutions and Education Reform

The No Child Left Behind Act (NCLB) was a major piece of legislation enacted in 2002 that has had a significant impact on American education. The law was...